#### **GEOGRAPHY**

Paper 1 Core Geography INSERT

9696/13 **October/November 2013** 

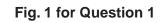
3 hours

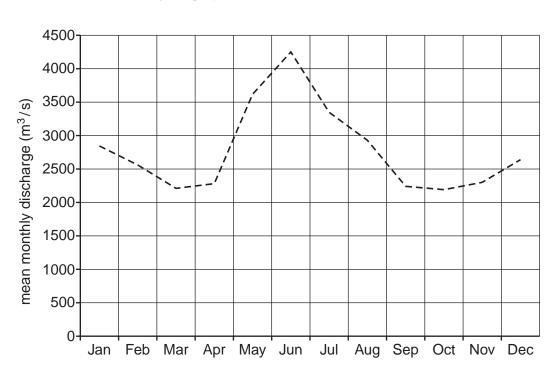
#### READ THESE INSTRUCTIONS FIRST

This Insert contains all the Figures, the Photograph and the Table referred to in the questions.

This document consists of 5 printed pages and 3 blank pages.



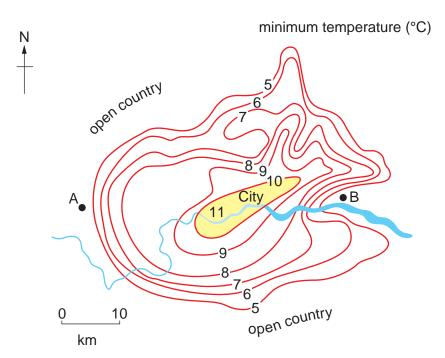




#### Annual hydrograph of the Columbia River in Canada


Fig. 2 for Question 2

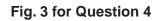
#### Night time temperatures across a large urban area

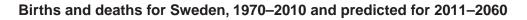


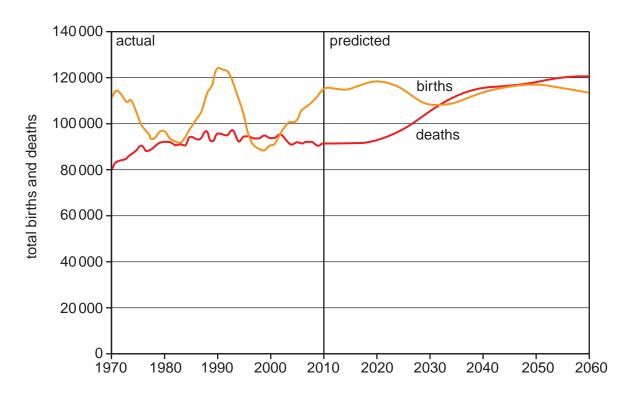
# Photograph A for Question 3

A rock cliff (free face) marked X and a debris slope (scree) marked Y









#### Table 1 for Question 5

# Selected information about emigrants from El Salvador, an LEDC in Central America, living in the Americas, 2000.

\* Americas includes United States, Canada, Mexico and Central America

| Estimated number of immigrants in the Americas | 1.3 million |
|--|-------------|
| % in the USA                                   | 90          |
| % in Canada                                    | 6           |
| % in Mexico and rest of Central America        | 4           |
| % in the USA that are 44 years and younger     | 80          |
| % in the USA that are female                   | 48          |

# Fig. 4 for Question 6

## Population change in selected cities in the USA, an MEDC, between 2000 and 2010

|                    | 2010       | change    |          |        |
|--------------------|------------|-----------|----------|--------|
| City               | population | from 2000 | % change |        |
| <b>New Orleans</b> | 343,829    | -140,845  |          | -29.1% |
| Detroit            | 713,777    | -237,493  |          | -25.0  |
| Cleveland          | 396,815    | -81,588   |          | -17.1  |
| Cincinnati         | 296,943    | -34,342   |          | -10.4  |
| Pittsburgh         | 305,704    | -28,859   |          | -8.6   |
| Toledo             | 287,208    | -26,411   |          | -8.4   |
| St. Louis          | 319,294    | -28,895   |          | -8.3   |
| Chicago            | 2,695,598  | -200,418  |          | -6.9   |
| Baltimore          | 620,961    | -30,193   |          | -4.6   |
| Santa Ana          | 324,528    | -13,449   |          | -4.0   |

# 6 BLANK PAGE

#### © UCLES 2013

## 7

# **BLANK PAGE**

# 8

### **BLANK PAGE**

Permission to reproduce items where third-party owned material protected by copyright is included has been sought and cleared where possible. Every reasonable effort has been made by the publisher (UCLES) to trace copyright holders, but if any items requiring clearance have unwittingly been included, the publisher will be pleased to make amends at the earliest possible opportunity.

University of Cambridge International Examinations is part of the Cambridge Assessment Group. Cambridge Assessment is the brand name of University of Cambridge Local Examinations Syndicate (UCLES), which is itself a department of he University of Cambridge.